U.S. Census Bureau

American FactFinder



Haliimaile CDP, Hawaii

Population and Housing Narrative Profile: 2005-2009

Data Set: 2005-2009 American Community Survey 5-Year Estimates

Survey: American Community Survey

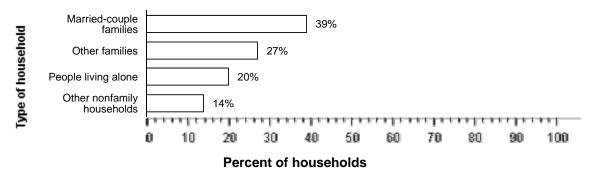
NOTE. Although the American Community Survey (ACS) produces population, demographic and housing unit estimates, it is the Census Bureau's Population Estimates Program that produces and disseminates the official estimates of the population for the nation, states, counties, cities and towns and estimates of housing units for states and counties.

For more information on confidentiality protection, sampling error, nonsampling error, and definitions, see Survey Methodology.

HOUSEHOLDS AND FAMILIES: In 2005-2009 there were 300 households in Haliimaile CDP. The average household size was 3.6 people.

Families made up 66 percent of the households in Haliimaile CDP. This figure includes both married-couple families (39 percent) and other families (27 percent). Nonfamily households made up 34 percent of all households in Haliimaile CDP. Most of the nonfamily households were people living alone, but some were composed of people living in households in which no one was related to the householder.

The Types of Households in Haliimaile CDP, Hawaii in 2005-2009



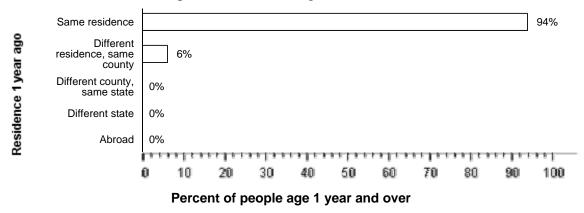
Source: American Community Survey, 2005-2009

NATIVITY AND LANGUAGE: Thirty-three percent of the people living in Haliimaile CDP in 2005-2009 were foreign born. Sixty-seven percent was native, including 46 percent who were born in Hawaii.

Among people at least five years old living in Haliimaile CDP in 2005-2009, 30 percent spoke a language other than English at home. Of those speaking a language other than English at home, 2 percent spoke Spanish and 98 percent spoke some other language; 84 percent reported that they did not speak English "very well."

GEOGRAPHIC MOBILITY: In 2005-2009, 94 percent of the people at least one year old living in Haliimaile CDP were living in the same residence one year earlier; 6 percent had moved during the past year from another residence in the same county, less than 0.5 percent from another county in the same state, less than 0.5 percent from another state, and less than 0.5 percent from abroad.

Geographic Mobility of Residents of Haliimaile CDP, Hawaii in 2005-2009

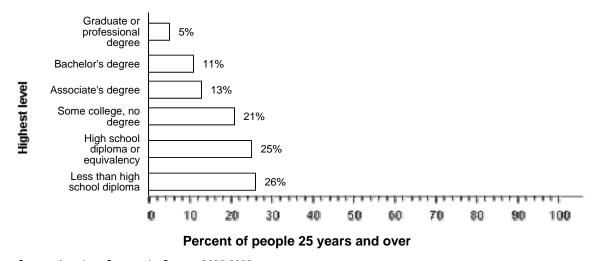


Source: American Community Survey, 2005-2009

EDUCATION: In 2005-2009, 74 percent of people 25 years and over had at least graduated from high school and 16 percent had a bachelor's degree or higher. Twenty-six percent were dropouts; they were not enrolled in school and had not graduated from high school.

The total school enrollment in Haliimaile CDP was 230 in 2005-2009. Nursery school and kindergarten enrollment was 52 and elementary or high school enrollment was 120 children. College or graduate school enrollment was 55.

The Educational Attainment of People in Haliimaile CDP, Hawaii in 2005-2009



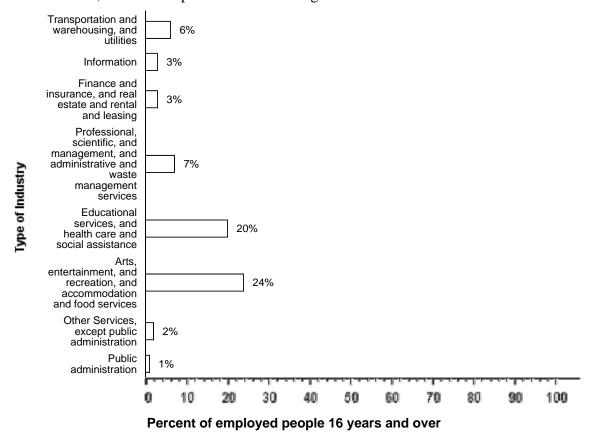
Source: American Community Survey, 2005-2009

DISABILITY: In Haliimaile CDP, among people at least five years old in 2005-2009, percent reported a disability. The likelihood of having a disability varied by age - from percent of people 5 to 15 years old, to percent of people 16 to 64 years old, and to percent of those 65 and older.

INDUSTRIES: In 2005-2009, for the employed population 16 years and older, the leading industries in Haliimaile CDP were Arts, entertainment, and recreation, and accommodation and food services, 24 percent, and Educational services, and health care, and social assistance, 20 percent.

Employment by Industry in Haliimaile CDP, Hawaii in 2005-2009





Source: American Community Survey, 2005-2009

OCCUPATIONS AND TYPE OF EMPLOYER: Among the most common occupations were: Management, professional, and related occupations, 27 percent; Service occupations, 26 percent; Sales and office occupations, 16 percent; Production, transportation, and material moving occupations, 15 percent; and Construction, extraction, maintenance, and repair occupations, 11 percent. Seventy-nine percent of the people employed were Private wage and salary workers; 15 percent was Federal, state, or local government workers; and 6 percent was Self-employed in own not incorporated business workers.

TRAVEL TO WORK: Seventy-four percent of Haliimaile CDP workers drove to work alone in 2005-2009, 16 percent carpooled, less than 0.5 percent took public transportation, and 7 percent used other means. The remaining 4 percent worked at home. Among those who commuted to work, it took them on average 22 minutes to get to work.

INCOME: The median income of households in Haliimaile CDP was \$65,250. Ninety-three percent of the households received earnings and 19 percent received retirement income other than Social Security. Thirty-five percent of the households received Social Security. The average income from Social Security was \$14,600. These income sources are not mutually exclusive; that is, some households received income from more than one source.

POVERTY AND PARTICIPATION IN GOVERNMENT PROGRAMS: In 2005-2009, 9 percent of people were in poverty. Less than 0.5 percent of related children under 18 were below the poverty level, compared with 3 percent of people 65 years old and over. Less than 0.5 percent of all families and less than 0.5 percent of families with a female householder and no husband present had incomes below the poverty level.

Poverty Rates in Haliimaile CDP, Hawaii in 2005-2009

əle	People age 65 and over	3%
Families or people	Related children under 18 years	0%
	All families	0%
	Female householder families	0%

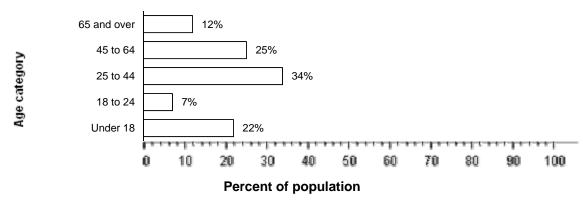
0 10 20 30 40 50 60 70 80 90 100

Percent below poverty level

Source: American Community Survey, 2005-2009

POPULATION OF Haliimaile CDP: In 2005-2009, Haliimaile CDP had a total population of 1,100 - 460 (43 percent) females and 610 (57 percent) males. The median age was 38.7 years. Twenty-two percent of the population was under 18 years and 12 percent was 65 years and older.

The Age Distribution of People in Haliimaile CDP, Hawaii in 2005-2009

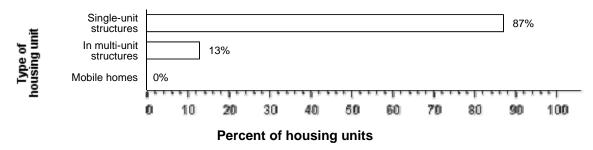


Source: American Community Survey, 2005-2009

For people reporting one race alone, 30 percent was White; less than 0.5 percent was Black or African American; less than 0.5 percent was American Indian and Alaska Native; 41 percent was Asian; 17 percent was Native Hawaiian and Other Pacific Islander, and less than 0.5 percent was Some other race. Twelve percent reported Two or more races. Seven percent of the people in Haliimaile CDP was Hispanic. Thirty percent of the people in Haliimaile CDP was White non-Hispanic. People of Hispanic origin may be of any race.

HOUSING CHARACTERISTICS: In 2005-2009, Halimaile CDP had a total of 320 housing units, 8 percent of which were vacant. Of the total housing units, 87 percent was in single-unit structures, 13 percent was in multi-unit structures, and less than 0.5 percent was mobile homes. Six percent of the housing units were built since 1990.

The Types of Housing Units in Haliimaile CDP, Hawaii in 2005-2009



Source: American Community Survey, 2005-2009

OCCUPIED HOUSING UNIT CHARACTERISTICS: In 2005-2009, Haliimaile CDP had 300 occupied housing units - 240 (82 percent) owner occupied and 53 (18 percent) renter occupied. Less than 0.5 percent of the households did not have telephone service and 1 percent of the households did not have access to a car, truck, or van for private use. Multi Vehicle households were not rare. Thirty-seven percent had two vehicles and another 46 percent had three or more.

HOUSING COSTS: The median monthly housing costs for mortgaged owners was \$2,199, nonmortgaged owners \$348, and renters \$1,484. Fifty-six percent of owners with mortgages, 11 percent of owners without mortgages, and 13 percent of renters in Haliimaile CDP spent 30 percent or more of household income on housing.

Occupants with a Housing Cost Burden in Haliimaile CDP, Hawaii in 2005-2009

Owners with

Percent paying 30 percent or more of income for housing

Source: American Community Survey, 2005-2009

Source: U.S. Census Bureau, 2005-2009 American Community Survey

The U.S. Census Bureau's Population Estimates Program produces the official population estimates for the nation, states, counties and places, and the official estimates of housing units for states and counties. The population and housing characteristics included above are derived from the American Community Survey.

Notes

- · Detail may not add to totals due to rounding.
- · Percentages are based on unrounded numbers.