U.S. Census Bureau

American FactFinder



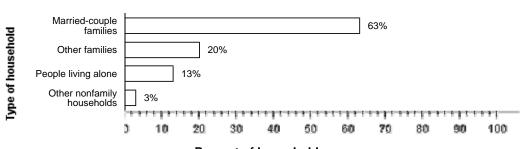
State House District 49, Hawaii Population and Housing Narrative Profile: 2005-2009 Data Set: 2005-2009 American Community Survey 5-Year Estimates Survey: American Community Survey

NOTE. Although the American Community Survey (ACS) produces population, demographic and housing unit estimates, it is the Census Bureau's Population Estimates Program that produces and disseminates the official estimates of the population for the nation, states, counties, cities and towns and estimates of housing units for states and counties.

For more information on confidentiality protection, sampling error, nonsampling error, and definitions, see Survey Methodology.

HOUSEHOLDS AND FAMILIES: In 2005-2009 there were 6,900 households in State House District 49. The average household size was 3.2 people.

Families made up 84 percent of the households in State House District 49. This figure includes both married-couple families (63 percent) and other families (20 percent). Nonfamily households made up 16 percent of all households in State House District 49. Most of the nonfamily households were people living alone, but some were composed of people living in households in which no one was related to the householder.



The Types of Households in State House District 49, Hawaii in 2005-2009

Percent of households

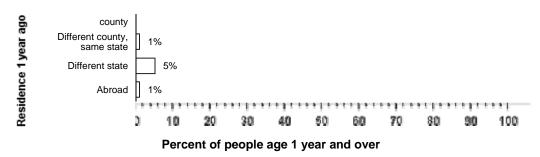
Source: American Community Survey, 2005-2009

NATIVITY AND LANGUAGE: Six percent of the people living in State House District 49 in 2005-2009 were foreign born. Ninety-four percent was nativeAmong people at least five years old living in State House District 49 in 2005-2009, 11 percent spoke a language other than English at home. Of those speaking a language other than English at home, 14 percent spoke Spanish and 86 percent spoke some other language; 26 percent reported that they did not speak English "very well."

GEOGRAPHIC MOBILITY: In 2005-2009, 85 percent of the people at least one year old living in State House District 49 were living in the same residence one year earlier; 8 percent had moved during the past year from another residence in the same county, 1 percent from another county in the same state, 5 percent from another state, and 1 percent from abroad.

Geographic Mobility of Residents of State House District 49, Hawaii in 2005-2009

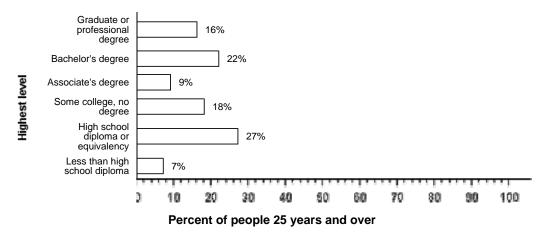
Same residence		85%
Different residence, same	8%	



Source: American Community Survey, 2005-2009

EDUCATION: In 2005-2009, 93 percent of people 25 years and over had at least graduated from high school and 38 percent had a bachelor's degree or higher. Seven percent were dropouts; they were not enrolled in school and had not graduated from high school.

The total school enrollment in State House District 49 was 6,300 in 2005-2009. Nursery school and kindergarten enrollment was 700 and elementary or high school enrollment was 3,100 children. College or graduate school enrollment was 2,500.



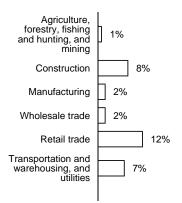
The Educational Attainment of People in State House District 49, Hawaii in 2005-2009

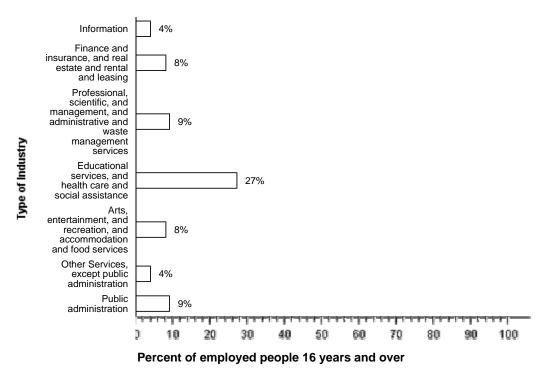
Source: American Community Survey, 2005-2009

DISABILITY: In State House District 49, among people at least five years old in 2005-2009, percent reported a disability. The likelihood of having a disability varied by age - from percent of people 5 to 15 years old, to percent of people 16 to 64 years old, and to percent of those 65 and older.

INDUSTRIES: In 2005-2009, for the employed population 16 years and older, the leading industries in State House District 49 were Educational services, and health care, and social assistance, 27 percent, and Retail trade, 12 percent.

Employment by Industry in State House District 49, Hawaii in 2005-2009





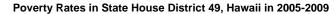
Source: American Community Survey, 2005-2009

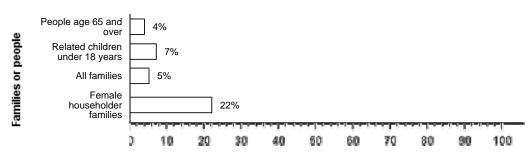
OCCUPATIONS AND TYPE OF EMPLOYER: Among the most common occupations were: Management, professional, and related occupations, 44 percent; Sales and office occupations, 25 percent; Service occupations, 15 percent; Construction, extraction, maintenance, and repair occupations, 9 percent; and Production, transportation, and material moving occupations, 7 percent. Sixty-eight percent of the people employed were Private wage and salary workers; 23 percent was Federal, state, or local government workers; and 9 percent was Self-employed in own not incorporated business workers.

TRAVEL TO WORK: Seventy percent of State House District 49 workers drove to work alone in 2005-2009, 18 percent carpooled, 4 percent took public transportation, and 4 percent used other means. The remaining 4 percent worked at home. Among those who commuted to work, it took them on average 28 minutes to get to work.

INCOME: The median income of households in State House District 49 was \$97,556. Eighty-four percent of the households received earnings and 32 percent received retirement income other than Social Security. Thirty-eight percent of the households received Social Security. The average income from Social Security was \$16,633. These income sources are not mutually exclusive; that is, some households received income from more than one source.

POVERTY AND PARTICIPATION IN GOVERNMENT PROGRAMS: In 2005-2009, 6 percent of people were in poverty. Seven percent of related children under 18 were below the poverty level, compared with 4 percent of people 65 years old and over. Five percent of all families and 22 percent of families with a female householder and no husband present had incomes below the poverty level.



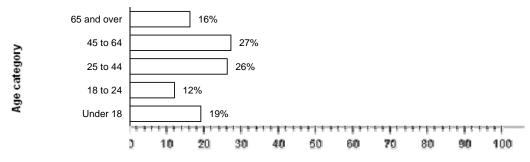


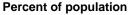
Percent below poverty level

Source: American Community Survey, 2005-2009

POPULATION OF State House District 49: In 2005-2009, State House District 49 had a total population of 23,000 - 12,000 (52 percent) females and 11,000 (48 percent) males. The median age was 40.1 years. Nineteen percent of the population was under 18 years and 16 percent was 65 years and older.

The Age Distribution of People in State House District 49, Hawaii in 2005-2009

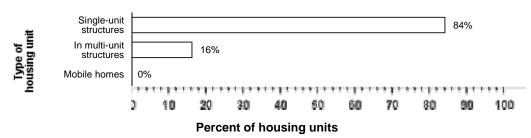




Source: American Community Survey, 2005-2009

For people reporting one race alone, 30 percent was White; 1 percent was Black or African American; 1 percent was American Indian and Alaska Native; 28 percent was Asian; 8 percent was Native Hawaiian and Other Pacific Islander, and 1 percent was Some other race. Thirty-two percent reported Two or more races. Seven percent of the people in State House District 49 was Hispanic. Twenty-eight percent of the people in State House District 49 was White non-Hispanic. People of Hispanic origin may be of any race.

HOUSING CHARACTERISTICS: In 2005-2009, State House District 49 had a total of 7,000 housing units, 2 percent of which were vacant. Of the total housing units, 84 percent was in singleunit structures, 16 percent was in multi-unit structures, and less than 0.5 percent was mobile homes. Eight percent of the housing units were built since 1990.



The Types of Housing Units in State House District 49, Hawaii in 2005-2009

Source: American Community Survey, 2005-2009

OCCUPIED HOUSING UNIT CHARACTERISTICS: In 2005-2009, State House District 49 had 6,900 occupied housing units - 5,300 (77 percent) owner occupied and 1,600 (23 percent) renter occupied. One percent of the households did not have telephone service and 2 percent of the households did not have access to a car, truck, or van for private use. Multi Vehicle households were not rare. Forty-three percent had two vehicles and another 31 percent had three or more.

HOUSING COSTS: Data for this section cannot be displayed because the number of sample cases is too small. Displaying the data would risk disclosing information for individuals.

Source: U.S. Census Bureau, 2005-2009 American Community Survey

The U.S. Census Bureau's Population Estimates Program produces the official population estimates for the nation, states, counties and places, and the official estimates of housing units for states and counties. The population and housing characteristics included above are derived from the American Community Survey.

Notes: • Detail may not add to totals due to rounding. • Percentages are based on unrounded numbers.