U.S. Census Bureau

American FactFinder



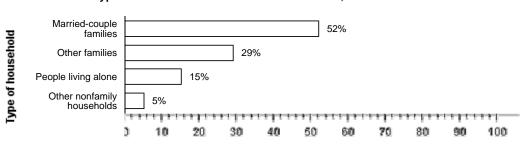
State Senate District 14, Hawaii Population and Housing Narrative Profile: 2005-2009 Data Set: 2005-2009 American Community Survey 5-Year Estimates Survey: American Community Survey

NOTE. Although the American Community Survey (ACS) produces population, demographic and housing unit estimates, it is the Census Bureau's Population Estimates Program that produces and disseminates the official estimates of the population for the nation, states, counties, cities and towns and estimates of housing units for states and counties.

For more information on confidentiality protection, sampling error, nonsampling error, and definitions, see Survey Methodology.

HOUSEHOLDS AND FAMILIES: In 2005-2009 there were 11,000 households in State Senate District 14. The average household size was 3.6 people.

Families made up 80 percent of the households in State Senate District 14. This figure includes both married-couple families (52 percent) and other families (29 percent). Nonfamily households made up 20 percent of all households in State Senate District 14. Most of the nonfamily households were people living alone, but some were composed of people living in households in which no one was related to the householder.



The Types of Households in State Senate District 14, Hawaii in 2005-2009

Percent of households

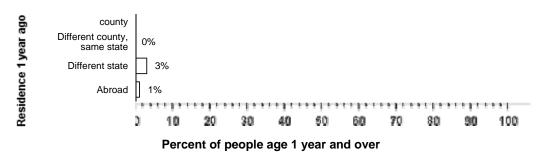
Source: American Community Survey, 2005-2009

NATIVITY AND LANGUAGE: Twenty-eight percent of the people living in State Senate District 14 in 2005-2009 were foreign born. Seventy-two percent was nativeAmong people at least five years old living in State Senate District 14 in 2005-2009, 39 percent spoke a language other than English at home. Of those speaking a language other than English at home, 3 percent spoke Spanish and 97 percent spoke some other language; 51 percent reported that they did not speak English "very well."

GEOGRAPHIC MOBILITY: In 2005-2009, 88 percent of the people at least one year old living in State Senate District 14 were living in the same residence one year earlier; 8 percent had moved during the past year from another residence in the same county, less than 0.5 percent from another county in the same state, 3 percent from another state, and 1 percent from abroad.

Geographic Mobility of Residents of State Senate District 14, Hawaii in 2005-2009

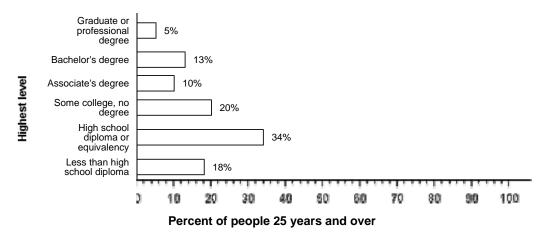
Same residence		88%
Different residence, same	8%	



Source: American Community Survey, 2005-2009

EDUCATION: In 2005-2009, 82 percent of people 25 years and over had at least graduated from high school and 19 percent had a bachelor's degree or higher. Eighteen percent were dropouts; they were not enrolled in school and had not graduated from high school.

The total school enrollment in State Senate District 14 was 9,800 in 2005-2009. Nursery school and kindergarten enrollment was 1,000 and elementary or high school enrollment was 6,300 children. College or graduate school enrollment was 2,400.



The Educational Attainment of People in State Senate District 14, Hawaii in 2005-2009

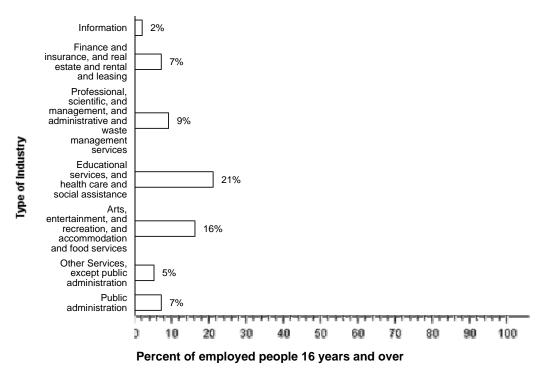
Source: American Community Survey, 2005-2009

DISABILITY: In State Senate District 14, among people at least five years old in 2005-2009, percent reported a disability. The likelihood of having a disability varied by age - from percent of people 5 to 15 years old, to percent of people 16 to 64 years old, and to percent of those 65 and older.

INDUSTRIES: In 2005-2009, for the employed population 16 years and older, the leading industries in State Senate District 14 were Educational services, and health care, and social assistance, 21 percent, and Arts, entertainment, and recreation, and accommodation and food services, 16 percent.

Employment by Industry in State Senate District 14, Hawaii in 2005-2009





Source: American Community Survey, 2005-2009

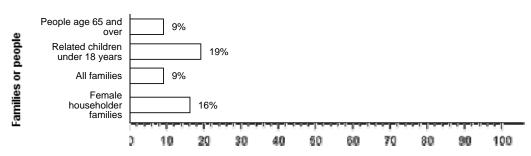
OCCUPATIONS AND TYPE OF EMPLOYER: Among the most common occupations were: Service occupations, 28 percent; Sales and office occupations, 26 percent; Management, professional, and related occupations, 24 percent; Production, transportation, and material moving occupations, 11 percent; and Construction, extraction, maintenance, and repair occupations, 10 percent. Seventy-eight percent of the people employed were Private wage and salary workers; 19 percent was Federal, state, or local government workers; and 4 percent was Self-employed in own not incorporated business workers.

TRAVEL TO WORK: Sixty percent of State Senate District 14 workers drove to work alone in 2005-2009, 15 percent carpooled, 15 percent took public transportation, and 7 percent used other means. The remaining 3 percent worked at home. Among those who commuted to work, it took them on average 24.4 minutes to get to work.

INCOME: The median income of households in State Senate District 14 was \$63,680. Eighty-one percent of the households received earnings and 26 percent received retirement income other than Social Security. Forty-two percent of the households received Social Security. The average income from Social Security was \$15,656. These income sources are not mutually exclusive; that is, some households received income from more than one source.

POVERTY AND PARTICIPATION IN GOVERNMENT PROGRAMS: In 2005-2009, 12 percent of people were in poverty. Nineteen percent of related children under 18 were below the poverty level, compared with 9 percent of people 65 years old and over. Nine percent of all families and 16 percent of families with a female householder and no husband present had incomes below the poverty level.



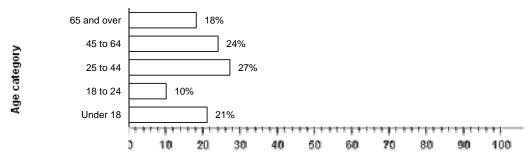


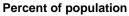
Percent below poverty level

Source: American Community Survey, 2005-2009

POPULATION OF State Senate District 14: In 2005-2009, State Senate District 14 had a total population of 44,000 - 22,000 (49 percent) females and 22,000 (51 percent) males. The median age was 38.3 years. Twenty-one percent of the population was under 18 years and 18 percent was 65 years and older.

The Age Distribution of People in State Senate District 14, Hawaii in 2005-2009

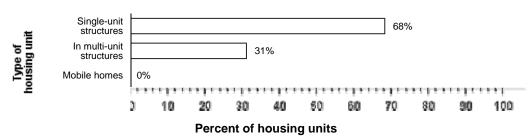


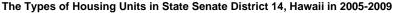


Source: American Community Survey, 2005-2009

For people reporting one race alone, 9 percent was White; 2 percent was Black or African American; less than 0.5 percent was American Indian and Alaska Native; 59 percent was Asian; 13 percent was Native Hawaiian and Other Pacific Islander, and 1 percent was Some other race. Fifteen percent reported Two or more races. Six percent of the people in State Senate District 14 was Hispanic. Eight percent of the people in State Senate District 14 was White non-Hispanic. People of Hispanic origin may be of any race.

HOUSING CHARACTERISTICS: In 2005-2009, State Senate District 14 had a total of 12,000 housing units, 5 percent of which were vacant. Of the total housing units, 68 percent was in single-unit structures, 31 percent was in multi-unit structures, and less than 0.5 percent was mobile homes. Eight percent of the housing units were built since 1990.





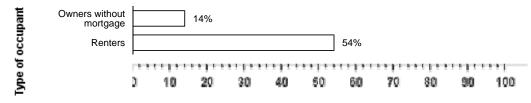
Source: American Community Survey, 2005-2009

OCCUPIED HOUSING UNIT CHARACTERISTICS: In 2005-2009, State Senate District 14 had 11,000 occupied housing units - 6,100 (53 percent) owner occupied and 5,400 (47 percent) renter occupied. Three percent of the households did not have telephone service and 11 percent of the households did not have telephone service and 11 percent of the households did not have access to a car, truck, or van for private use. Multi Vehicle households were not rare. Twenty-nine percent had two vehicles and another 25 percent had three or more.

HOUSING COSTS: The median monthly housing costs for mortgaged owners was \$2,322, nonmortgaged owners \$388, and renters \$1,182. Forty-four percent of owners with mortgages, 14 percent of owners without mortgages, and 54 percent of renters in State Senate District 14 spent 30 percent or more of household income on housing.

Occupants with a Housing Cost Burden in State Senate District 14, Hawaii in 2005-2009

Owners with mortgage 44%



Percent paying 30 percent or more of income for housing

Source: American Community Survey, 2005-2009

Source: U.S. Census Bureau, 2005-2009 American Community Survey The U.S. Census Bureau's Population Estimates Program produces the official population estimates for the nation, states, counties and places, and the official estimates of housing units for states and counties. The population and housing characteristics included above are derived from the American Community Survey. Notes: • Detail may not add to totals due to rounding. • Percentages are based on unrounded numbers.

http://factfinder.census.gov/servlet/NPTable?_bm=y&-geo_id=61000US15014&-qr_nam... 12/14/2010