Data from Census Bureau Current Surveys

Jerry Wong
Information Services Specialist
Los Angeles Regional Office
U.S. Census Bureau

USCENSUSBUREAU ----

1

Data from Census Bureau Current Surveys

Current Population Survey

Survey of Income & Program Participation

Current Population Survey (CPS)

USCENSUSBUREAU ----

2

Current Population Survey

- A monthly survey of 65,000 households conducted by the Census Bureau for the Bureau of Labor Statistics.
- Its primary task is to produce monthly statistics on unemployment and the labor force.
- It also serves as a vehicle for supplemental studies on subjects other than employment, such as marital status, birth history, tobacco use, and much more.

4

Current Population Survey Published Reports

- P20 Population Characteristics
 - Geographic residence and mobility
 - School enrollment
 - Marital Status and living arrangements
 - Households and families
 - Asian and Pacific Islander, Black and Hispanic populations
- Issued every other year
- Reports & detailed tables available on the Census Bureau's internet site free of charge

USCENSUSBUREAU ----

_

Current Population Survey Published Reports

P23 Special Studies

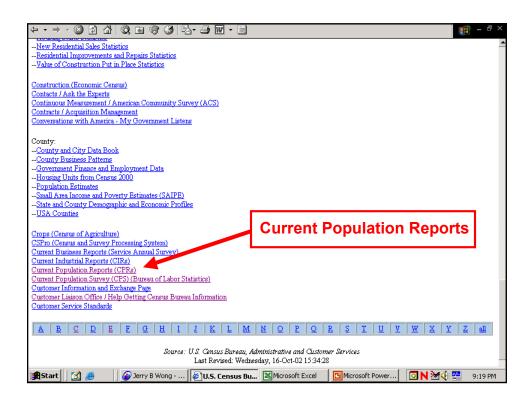
- Information on specialized data
- Family Life, Women, Voter Turnout, Computer Use, Profile of the Foreign-Born Population and other topics

P60 Consumer Income and Poverty

- Information concerning families, individuals, and households at various income levels
- Data are also presented on non-cash benefits and the relationship of income to age, sex, race, family size, education, occupation, work experience and other characteristics.

6





Current Population Reports

Survey Data

Current Population Survey

Much of the current population data is derived from the Current Population Survey (CPS), which is a sample household survey of the noninstitutional civilian population in the United States. Its primary task is to produce monthly statistics on unemployment and the labor force, which are published by the U.S. Bureau of Labor Statistics in its monthly bulletin Employment and Earnings. Much of the data collected is also available at the CPS Internet Site.

The CPS also serves as a vehicle for supplemental studies on subjects other than employment, such as tobacco use and marital and birth history.

The data from CPS are available in reports and microdata files. From the basic and supplemental data, the Census Bureau issues three report

1. P20, Population Characteristics

Reports in this series contain information on geographic residence and mobility, school enrollment; marital status and living arrangements; households and families; and the Asian and Pacific Islander, Black, and Hispanic populations. These reports, many of which were issued every year, are now issued every-other-year. In the off year, detailed tables may be accessed online, free of charge, at the Census Bureau's Internet Site.

2. P23, Special Studies

Information pertaining to methods, concepts, or specialized data is furnished in these publications. In addition, this series includes occasional reports on family life, women, voter turnout, computer use, and other topics.

3 P60 Consumer Income and Powerty

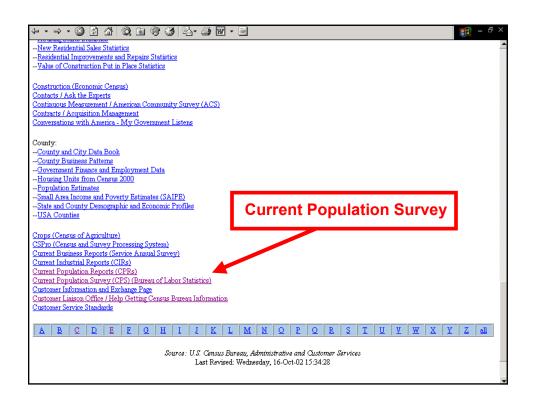
Information concerning families, individuals, and households at various income levels is presented in this group of reports. Data are also presented on noncash benefits and the relationship of income to age, sex, race, family size, education, occupation, work experience, and other characteristics. The letters "RD" for reports occasionally issued in this and other series refer to "research and development." Such reports use an experimental approach.

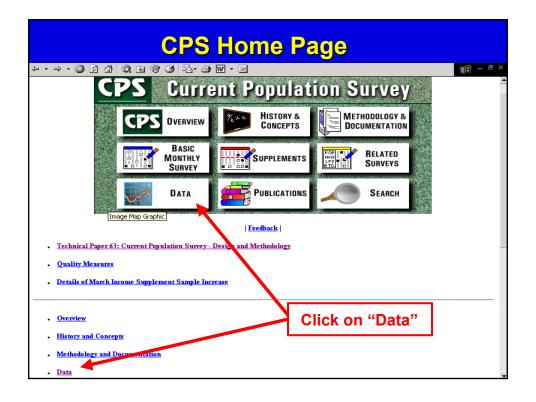
P20 Series Population Characteristics

	I and the second				
Population Characteristics					
P20 Series	The Asian and Pacific Islander Population in the United States	Document	<u>Order</u>		
P20 Series	The Black Population in the United States	Document	<u>Order</u>		
P20 Series	Computer Use in the United States: October 1997	Document	<u>Order</u>		
P20 Series	Educational Attainment in the United States	Document	<u>Order</u>		
P20 Series	Fertility of American Women	Document	<u>Order</u>		
P20 Series	Foreign-Born Population	Document	<u>Order</u>		
P20 Series	Geographical Mobility	Document	<u>Order</u>		
P20 Series	Hispanic Population in the United States	Document	<u>Order</u>		
P20 Series	Household and Family Characteristics	Document	<u>Order</u>		
P20 Series	Marital Status and Living Arrangements	Document	<u>Order</u>		
P20 Series	School Enrollment	Document	<u>Order</u>		
P20 Series	Voting and Registration in the Election of November 1996, 1998, 2000, and 2002	Document	<u>Order</u>		
P20 Series	The Older Population in the United States: March 1999-2003	Document	Order		
P20-537	America's Families and Living Arrangements	Document	Order		
P20-544	Women and Men in the United States: March 2002	<u>Document</u>	Order		
P20-547	Children's Living Arrangements and Characteristics: March 2002	Document	Order		

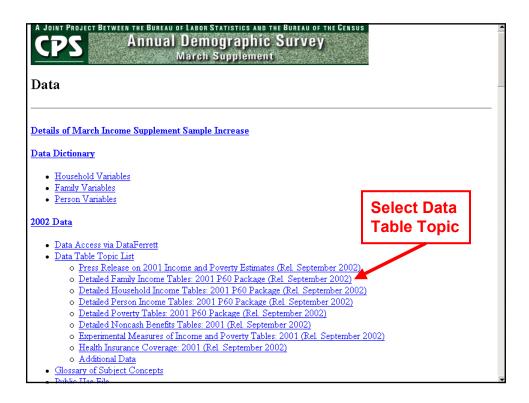
	0 110 1		
	Special Studies		
P23-Series	Profile - Foreign-Born Population	Document	Order
P23-188	How We Are Changing, The Demographic State of The Nation: 1995	Document	Order
P23-189	1995 Population Profile	Document	Order
P23-190	65+ in the United States Current Population Report: Special Studies (3.1 Mb)	<u>Document</u>	<u>Order</u>
P23-191	How We Are Changing; The Demographic State of The Nation: 1996	Document	Order
P23-192	Subject Index to Current Population Reports	<u>Document</u>	Order
P23-193	How We Are Changing; The Demographic State of The Nation: 1997	Document	Order
P23-194	Current Population Reports, Special Studies, 1997 Population Profile of the United States	Document	Order
P23-196	Current Population Reports, Special Studies, Changes to Median Household Income: 1969 to 1996	Document	Order
P23-197	Current Population Reports, Special Trends, Trends in Premarital Childbearing: 1930 to 1994	Document	Order
P23-198	Coresident Grandparents and Grandchildren	Document	Order
P23-199RV	Current Population Reports, Special Studies, Centenarians in the United States: 1990 (Revised)	Document	Order
P23-200	Current Population Reports, Special Studies, Geographic Mobility: 1990-1995	Document	Order
P23-201	Supplemental Measures of Material Well-Being: Expenditures, Consumption, and Poverty 1998 and 2001	Document	Order
P23-203	Poverty Among Working Families: Findings From Experimental Poverty Measures: 1998	Document	Order
P23-204	Why People Move: Exploring the March 2000 Current Population Survey, March 1999 to March 2000	Document	Order
P23-205	Population Profile of the United States: America at the Close of the 20th Century	Document	Order
P23-207	Home Computers and Internet Use in the United States: August 2000	Document	Order
P23-210	The Big Payoff: Educational Attainment and Synthetic Estimates of Work-Life Earnings	Document	Order
P23-211	The Older Foreign-Born Population in the United States: 2000	Document	Order

(P60 Series Consumer Income & Po	vert	V		
	Consumer Income and Poverty				
P60 Series	Child Support for Custodial Mothers and Fathers	Document	Order		
P60 Series	Consumer Income	Document	Order		
P60 Series	Health Insurance Coverage	Document	N/A		
P60 Series	Experimental Poverty Measures	Document	Order		
P60 Series	Money Income in the United States	Document	Order		
P60 Series	Poverty in the United States	Document	Order		
P60-189	Income, Poverty, and Valuation of Noncash Benefits: 1994 (1 Mb)	Document	<u>Order</u>		
P60-191	A Brief Look at Postwar U.S. Income Inequality	Document	<u>Order</u>		
P60-203	Measuring 50 Years of Economic ChangeUsing the March Current Population Survey	Document	Order		
P60-204	The Changing Shape of the Nation's Income Distribution	Document	Order		
P60- 218sa	Source and Accuracy of Estimates for Money Income in the United States: 2001	Document	Order		
P60- 219sa	Source and Accuracy of Estimates for Poverty in the United States: 2001	Document	Order		
P60-223	Health Insurance Coverage in the United States: 2002	Document	N/A		
P60-224	Children With Health Insurance: 2001	Document	Order		









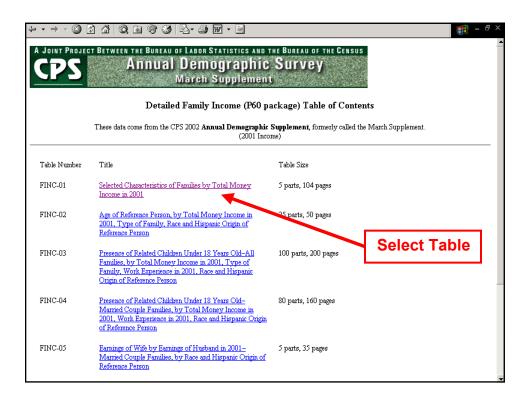






Table FINC-01. Selected Characteristics of Families, by Total Money Income in 2001

CAUTION: Whenever a base of an income distribution is relatively small, the medians, means, and percent distributions are extremely unreliable because of the limited size of the sample. Pay particular attention to the standard errors for small population estimates, especially if the base is less than 75,000.

Use a landscape setting and legal size paper to print these tables.

All Races White

Black

<u>Hispanic Origin</u> White Non-Hispanic

Source: U.S. Census Bureau

Contact: Census Bureau Question & Answer Center at ask.census.gov

Last revised: July 14, 2004

URL: http://ferret.bls.census.gov/macro/032002/faminc/new01_000.htm

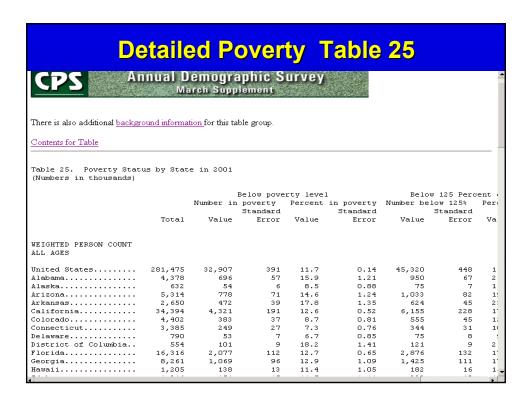


There is also additional background information for this table group.

Contents for Table

FINC-01. Selected Characteristics of Families by Total Money Income in 2001 (Source: Current Population Survey, March 2002. Numbers in thousands. Families as of March of the following \$2,500 \$5,000 \$7,500 \$10,000 \$12,500 Under to Total \$4,999 \$7,499 \$9,999 \$12,499 \$14,999 ş \$2,500 All Races All Families 74,340 1,268 637 893 1,176 1,561 1,629 TYPE OF RESIDENCE Inside metropolitan areas..... 59,538 966 515 663 890 1,123 1,181 Inside central cities..... 19,915 470 297 376 495 573 One million or more..... 12,421 324 179 233 324 374 345 Under one million..... 7,494 146 118 144 170 198 206 Outside central cities..... 39,623 496 218 287 395 550 630 One million or more..... 27,207 349 129 355 359 162 266 Under one million..... 12,417 Outside metropolitan areas...... 14,802 302 122 230 287 439 448 REGIONS Northeast..... 14,131 Midwest.... 17,447 216 132 166 219 269 303 South..... 27,021 565 273 389 519 700 697 West..... 15.740 272 114 151 222 312 359





Health Insurance Coverage Table HI05

Contents for Group

Table HIO5. Health Insurance Coverage Status and Type of Coverage by State for All People: 2001 (Source: Current Population Survey. March 2002. Numbers in thousands.)

Covered by some type of health insurance du: $\hbox{Covered by private health}$

	Total	Total	Total	Employment based
UNITED STATES				
Number				
All persons	282082	240875	199860	176551
Under 65 years	248312	207377	179108	164906
Under 18 years	72628	64118	49647	46439
65 years and over	33769	33498	20751	11645
Percent				
All persons	100.0	85.4	70.9	62.6
Under 65 years	100.0	83.5	72.1	66.4
Under 18 years	100.0	88.3	68.4	63.9
65 years and over	100.0	99.2	61.5	34.5
ALABAMA				
Number				
All persons	4388	3815	3090	2758
Under 65 years	3836	3263	2758	2564
Under 18 years	1143	1042	792	750
65 years and over	552	552	332	194
4				,

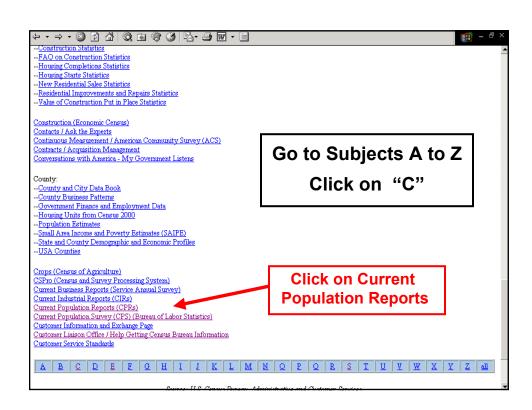
Survey of Income and Program Participation

Survey of Income and Program Participation

- A sample household survey of noninstitutional population collecting data from the same household over 32 months.
- Provides estimates of money and in-kind income and participation in government programs.
- SIPP data is published in the Household Economic Studies report series

USCENSUSBUREAU ----

25



Information pertaining to methods, concepts, or specialized data is furnished in these publications. In addition, this series includes occasional reports on family life, women, voter turnout, computer use, and other topics.

3. P60, Consumer Income and Poverty

Information concerning families, individuals, and households at various income levels is presented in this group of reports. Data are also presented on noncash benefits and the relationship of income to age, sex, race, family size, education, occupation, work experience, and other characteristics. The letters "RD" for reports occasionally issued in this and other series refer to "research and development." Such reports use an experimental approach.

Survey of Income and Program Participation

The Survey of Income and Program Participation (SIPP) is a sample household survey of the noninstitutional population in the United States conducted by the Census Bureau. The survey collects data from the same household over time, usually for 32 months. The survey's principal purpose is to provide estimates of money and in-kind income and participation in government programs. Recurrent questions focus on employment, types of income, and noncash benefits. Periodically, the survey also includes questions on other topics, such as assets and liability, disability, and child care. From time to time, special supplemental questions are also asked.

The data from SIPP are available in reports are available in reports and microdata files. Much of the data collected is available at the SIPP Internet Site. The report series is: P70, Household Economic Studies

Population Estimates and Projections

Click on P70

The Census Bureau updates the population figures from the decennial census of population and

SIPP Reports – P70 Series Household Economic Studies

Household Economic Studies					
P70-42	Poverty 1990 to 1992	Document	<u>Order</u>		
P70-43	Health Insurance, 1991 to 1993	Document	<u>Order</u>		
P70-44	The Effect of Health Insurance Coverage on Doctor and Hospital Visits: 1990 to 1992	Document	<u>Order</u>		
P70-45	Poverty 1991 to 1993	Document	<u>Order</u>		
P70-46	Program Participation, 1991 to 1993	Document	<u>Order</u>		
P70-47	Asset Ownership of Households: 1993	Document	<u>Order</u>		
P70-48	Labor Force, 1991 to 1993	Document	<u>Order</u>		
P70-49	Income, 1991 to 1993	Document	<u>Order</u>		
P70- 50RV	Beyond Poverty, Extended Measures of Well-Being: 1992	Document	<u>Order</u>		
P70-51	What's It Worth? Field of Training and Economic Status: 1993	Document	<u>Order</u>		
P70-52	What Does It Cost to Mind Our Preschoolers?	Document	<u>Order</u>		
P70-53	Who's Minding Our Preschoolers?	Document	<u>Order</u>		
P70-54	Health Insurance, 1992 to 1993 Who Loses Coverage and For How Long?	Document	<u>Order</u>		
P70-55	Poverty, 1992-1993 Who Stays Poor? Who Doesn't?	Document	<u>Order</u>		
P70-56	Income, 1992 to 1993, Moving Up and Down the Income Ladder	Document	<u>Order</u>		
P70-57	Labor Force, 1992 to 1993 - A Perspective on Low-Wage Workers	Document	<u>Order</u>		
P70-58	Program Participation, 1992-1993, Who Gets Assistance?	Document	<u>Order</u>		
P70-59	My Daddy Takes Care of Me! Fathers as Care Providers	Document	<u>Order</u>		
P70-60	Financing the Future: Postsecondary Students, Costs, and Financial Aid: 1993-94	Document	<u>Order</u>		
			~ .		

Information pertaining to methods, concepts, or specialized data is furnished in these publications. In addition, this series includes occasional reports on family life, women, voter turnout, computer use, and other topics.

3. P60, Consumer Income and Poverty

Information concerning families, individuals, and households at various income levels is presented in this group of reports. Data are also presented on noncash benefits and the relationship of income to age, sex, race, family size, education, occupation, work experience, and other characteristics. The letters "RD" for reports occasionally issued in this and other series refer to "research and development." Such reports use an experimental approach.

Survey of Income and Program Participation

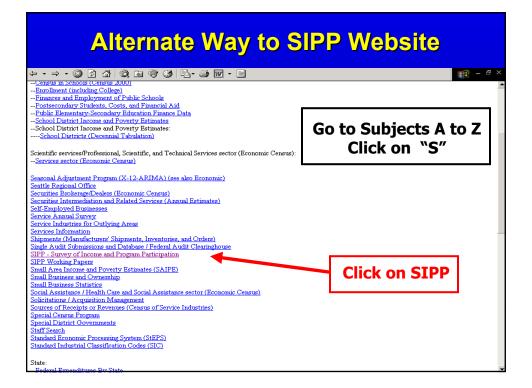
The Survey of Income and Program Participation (SIPP) is a sample household survey of the noninstitutional population in the United States conducted by the Census Bureau. The survey collects data from the same household over time, usually for 32 months. The survey's principal purpose is to provide estimates of money and in-kind income and participation in government programs. Recurrent questions focus on employment, types of income, and noncash benefits. Periodically, the survey also includes questions on other topics, such as assets and liability, disability, and child care. From time to time, special supplemental questions are also asked.

The data from SIPP are available in reports are available in reports and microdata files. Much of the data collected is available at the SIPP Internet Site. The report series is: P70, Household Economic Studies

Population Estimates and Projections

Click on SIPP Internet Site

The Census Bureau updates the population figures from the decennial census of population and





Survey of Income and Program Participation

Introduction to SIPP

SIPP Design & Survey Content

Data Editing & Imputation

Finding SIPP Information

Sampling & Weighting

Using & Linking Files

SIPP Publications

Source & Accuracy Quality Profile

Access SIPP Data

SIPP



User Notes/ ListServe/News

SIPP Users' Guide

Take the SIPP Users' Survey

SIPB Tutorial

Search (SIPP Survey Help) URL: http://www.sipp.census.gov/sipp/

| Introduction to SIPP | Survey Design & Content | Data Editing | Finding SIPP Info | Sampling & Weighting | | Linking Files | Publications | S&A |

Source: U.S. Census Bureau, Demographics Survey Division Survey of Income and Program Participation branch Created: February 14, 2002 Last revised: February 3, 2004

Census 2000 | Subjects Alto 7 | Selatoh | Product Catalog | Data Access Tools | FOIA | Privacy - Policies | Contact Us