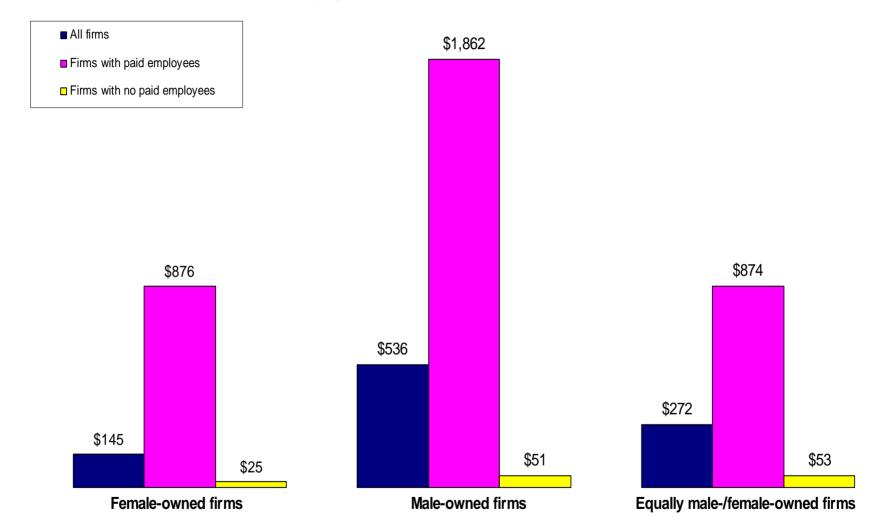
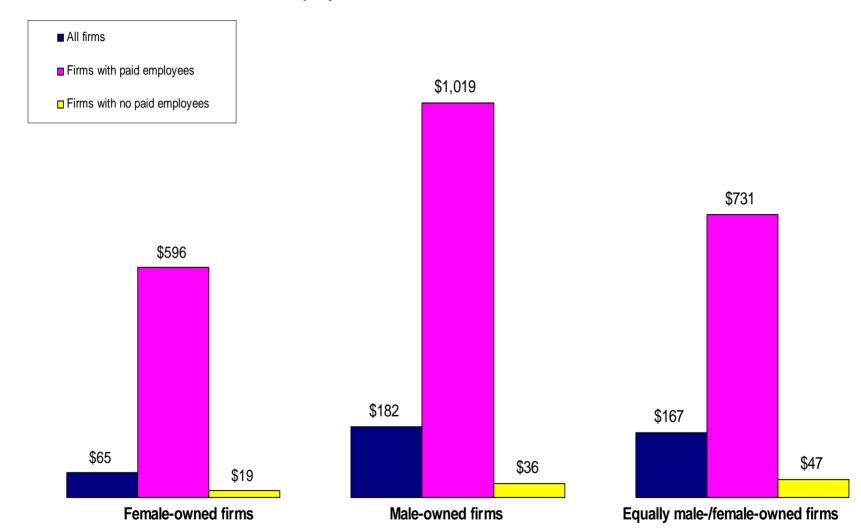
Average Receipts (in Thousands) Per Firm for All U.S. Firms for Female-, Male-, and Equally Male-/Female-Owned Firms: 2002



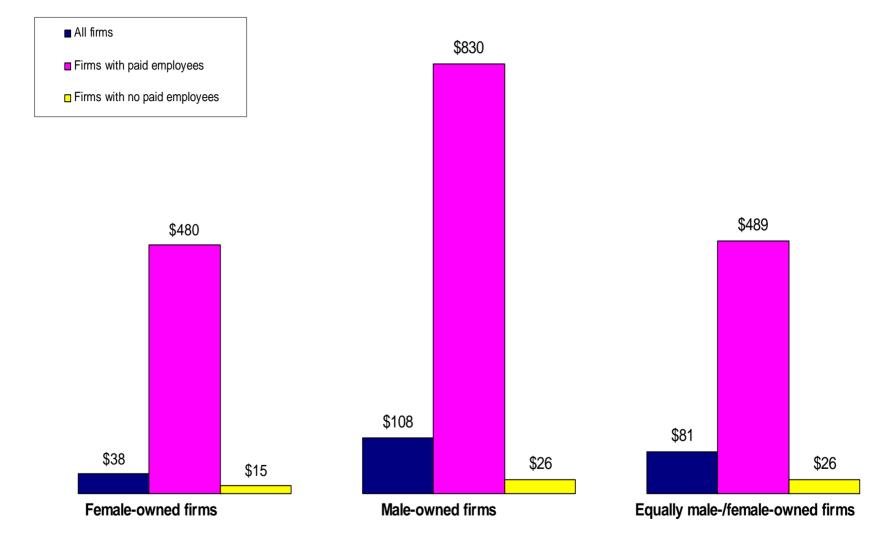
USCENSUSBUREAU Helping You Make Informed Decisions

Average Receipts (in Thousands) Per Firm for Hispanic-Owned Firms for Female-, Male-, and Equally Male-/Female-Owned Firms: 2002



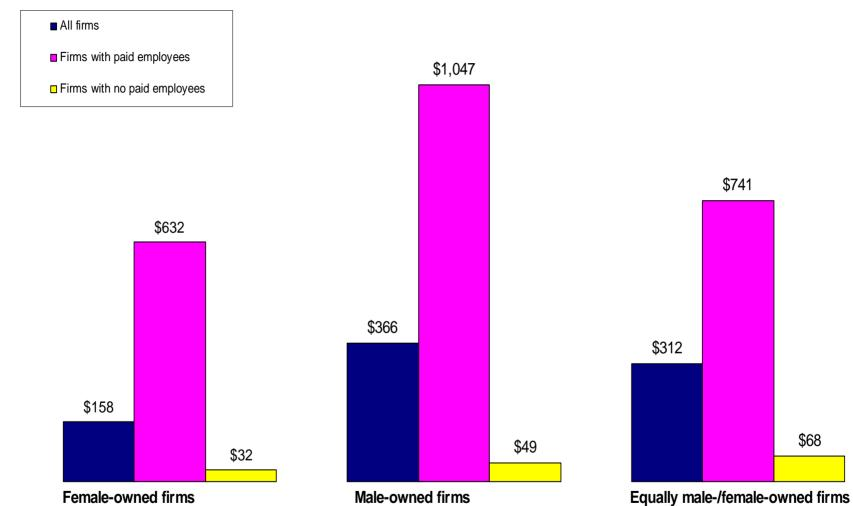


Average Receipts (in Thousands) Per Firm for Black-Owned Firms for Female-, Male-, and Equally Male-/Female-Owned Firms: 2002



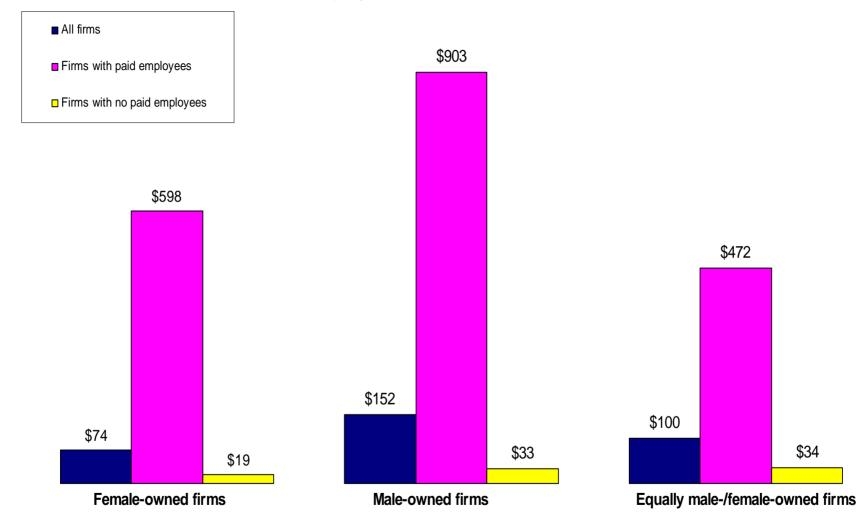
USCENSUSBUREAU Helping You Make Informed Decisions

Average Receipts (in Thousands) Per Firm for Asian-Owned Firms for Female-, Male-, and Equally Male-/Female-Owned Firms: 2002



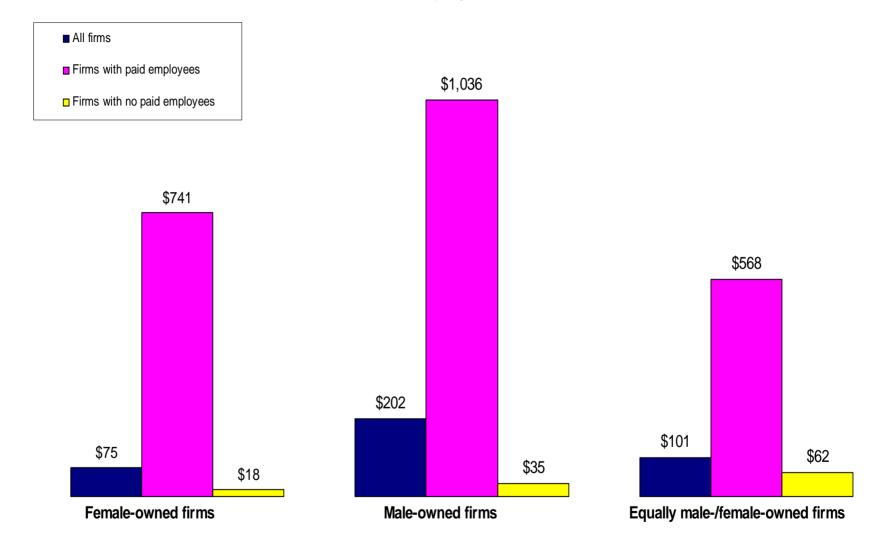
USCENSUSBUREAU Helping You Make Informed Decisions

Average Receipts (in Thousands) Per Firm for American Indian- and Alaska Native-Owned Firms for Female-, Male-, and Equally Male-/Female-Owned Firms: 2002



USCENSUSBUREAU Helping You Make Informed Decisions

Average Receipts (in Thousands) Per Firm for Native Hawaiian- and Other Pacific Islander-Owned Firms for Female-, Male-, and Equally Male-/Female-Owned Firms : 2002





Average Receipts (in Thousands) Per Firm for White-Owned Firms for Female-, Male-, and Equally Male-/Female-Owned Firms: 2002



USCENSUSBUREAU Helping You Make Informed Decisions